







### Words are my superpower

Building word knowledge through morphology


## What is a morpheme?

A morpheme is the smallest unit of a word that carries meaning.

For example: the word 'cat' has one morpheme. It means a small furry, four-legged animal that meows.



The word 'cats' has two morphemes – 'cat' + 's'. The 's' means more than one.



### Why are morphemes important?



Understanding how morphemes work is important for decoding and spelling.



Morphemes, or root words, help us to decode words because morphemes are always spelled the same way and they always have the same meaning.



Building our understanding of morphemes allows us to make meaning of words we hear and words we read, and helps us to grow our vocabulary.



Step 1

Your child chooses a root word (morpheme) from the cards provided. These are listed below.

spect geo thermo aqua auto tele port mono



Step 2

Create your superhero.

Your superhero's name must contain the root word.

Your superhero's power must be something to do with your root, word.

# Create your superhero – here is an example






'Bio' means **life** so his superpower is having

9

lives.



#### Step 3

Choose three to five words from the list provided that have your root morpheme in them.

Use these to create a word wall. Your word wall could be your fridge, a door or a noticeboard.

### Create your word wall – an example

#### **Biocat**



#### Bio = life

biology biography

biopsy biosphere

**bio**hazard



Step 4

Use the glossary provided to make meaning of the words.

## Use the glossary to make meaning – an example

Bio = life

biology = the study of life

biography = writing about a person's life

biopsy = examination of living tissue

biosphere = a surface of earth covered with life


biohazard = danger to life





Create a comic strip.


# Create a comic strip – an example













Step 6

Write a story to go with your comic strip. You can write it yourself or write it with someone else.

#### Create a comic strip – an example



Thermo looked at the thermostat. It had icicles on it because it was so cold.

3

He put hot soup in his thermos.

2

He put on thermal underwear to warm up.

4

But when he tried to shoot fireballs only puffs of smoke came out.



Keep going with your word building. How many superheroes can you make?

Have fun and enjoy learning at home while you practise your word building skills.